



#### **FEATURES**

- O-Ring Mount
- -40°C to +125°C Operating Temperature
- Up to ±0.2% Pressure Non-Linearity
- Solid State Reliability

#### **APPLICATIONS**

- Medical Instruments
- Process Control
- Fresh & Waste Water Measurements
- Partial Vacuum Gas Measurement
- Pressure Transmitters
- Tank Level Systems (RV & Industrial)

### STANDARD RANGES

Range	psi
0 to 15	•
0 to 30	•
0 to 50	•
0 to 100	•
0 to 300	•
0 to 500	•

# **154NVU**

Vacuum Gage, Uncompensated

#### **SPECIFICATIONS**

316L SS Pressure Sensor

Tel: 020-34387714

- 19mm Diameter
- Vacuum Gage

Model 154NVU is an uncompensated, micro-machined, piezoresistive silicon pressure sensor designed for vacuum gage applications, packaged in a 316L Stainless Steel housing.

This product features O-ring mounting and is designed for OEM applications where compatibility with corrosive media is required. The sensing package utilizes silicone oil to transfer pressure from the 316L Stainless Steel diaphragm to the sensing element.

For additional Model 154N products designed for vacuum gage applications, datasheets for Compensated and Constant Voltage configurations are available.

#### PERFORMANCE SPECIFICATIONS

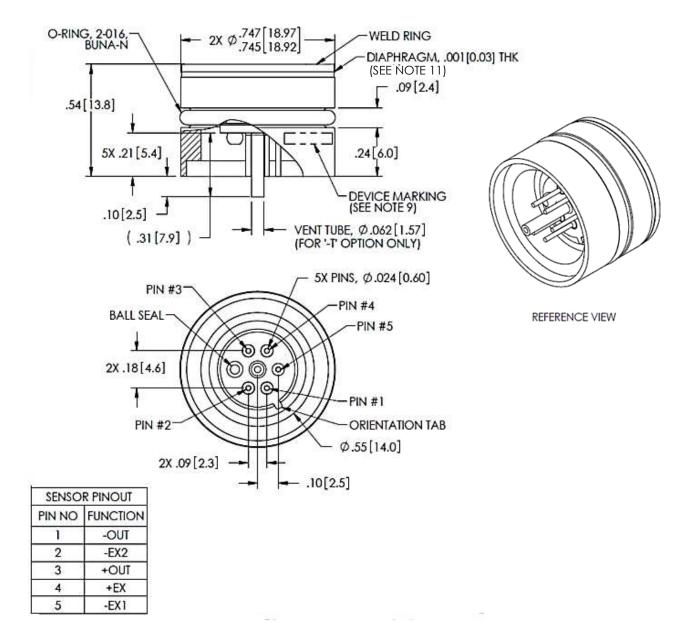
Unless otherwise specified: Supply Current: 1.5mA, Ambient Temperature: 25°C PARAMETERS MIN TYP MAX UNITS NOTES						
PARAMETERS	MIN	TYP		UNITS	NOTES	
Sensitivity	12		27	mV/V @Span		
Zero Pressure Output	-6.0		8.0	mV/V	1	
Pressure Non-Linearity	-0.2		0.2	%Span	2	
Pressure Hysteresis	-0.05		0.05	%Span		
Repeatability		±0.02		%Span		
Bridge Resistance	3.8		5.8	kΩ	3	
Thermal Hysteresis – Span	-0.25	±0.05	0.25	%Span	4	
Thermal Hysteresis – Offset	-0.25	±0.05	0.25	%Span	4	
Temperature Coefficient – Resistance	1.30	1.51	1.75	kPPM/°C	4	
Temperature Coefficient – Span	-1.65	-1.25	-1.0	kPPM/°C	4	
Temperature Coefficient – Offset	-30		30	μV/V/°C	4	
Long Term Stability – Span		±0.10		%Span/Year		
Long Term Stability – Offset		±0.10		%Span/Year		
Supply Current	0.5	1.5	2.0	mA		
Supply Voltage		5	9.5	V		
Output Noise (10Hz to 1kHz)		1.0		μV p-p		
Response Time (10% to 90%)		0.1		ms		
Insulation Resistance (50V <sub>DC</sub> )	50			ΜΩ	5	
Pressure Overload			3X	Rated	6	
Pressure Burst			4X	Rated	7	
Operating Temperature	-40		+125	ōC		
Storage Temperature	-50		+125	ōC		
Media – Pressure Port	Liquids and Gases compatible with 316/316L Stainless Steel					

#### Notes

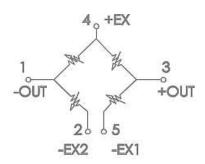
- 1. Measured at Ambient Pressure.
- 2. Best fit straight line.
- 3. Bridge resistance is measured with both –E pins shorted together.
- TC values are first order coefficients to a quadratic fit over a temperature range of -20 to +85°C.
- 5. Between case and sending element.
- 6. The maximum pressure that can be applied without changing the transducer's performance or accuracy.
- 7. The maximum pressure that can be applied to a transducer without rupture of either the sensing element or transducer.
- 8. Testing:
  - 8.1 Units are not tested over temperature or pressure
  - 8.2 A final electrical test (@ 1.5mA) is performed to verify parts are electrically alive.
  - 8.3 All units are subjected to 100% drift test.
- 9 Marking:
  - Each part is identified with Model Number, Pressure Range, Type, Lot Number, Serial Number and Date Code
- 10 Shipping/Packaging:
  - The diaphragm is protected by static dissipative cap. Each is packaged individually in a plastic vial with anti-static foam.
- Direct mechanical contact with diaphragm is prohibited. Diaphragm surface must remain free of defects (scratches, punctures, dents, fingerprints, etc) for device to operate properly. Caution is advised when handling parts with exposed diaphragms. Use protective cap whenever devices are not in use.

Tel: 020-34387714

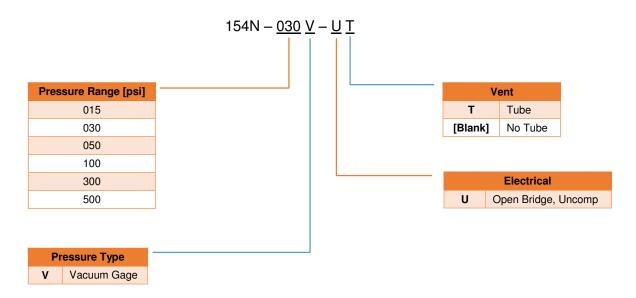
#### **DIMENSIONS**



### **CONNECTIONS**



## **ORDERING INFORMATION**



Tel: 020-34387714