

Features

- Custom polyurethane or ETFE cable lengths
- Welded 316SS or titanium body
- ◆ Custom level ranges up to 700 ft. (210 m) H₂O
- ◆ Multiple analog outputs
- ◆ Ported nose cap
- ◆ Optional lifetime lightning protection
- * Available molded cable seal

Applications

- ◆ Surface water monitoring
- ◆ Well monitoring
- Groundwater monitoring
- Pump control
- Slug tests
- ◆ Level control
- ◆ Ballast tank control

KPSI 335

- Submersible level transducer
- ◆ Small bore, 0.75"diameter
- Two year warranty

The KPSI 335 is a submersible hydrostatic level transducer specifically designed for small bore applications and to meet the rigorous environments encountered in ground water level measurements. This transducer provides repeatable, precision depth measurement under most adverse conditions.

All KPSI Transducers utilize a highly accurate pressure sensor assembly specifically designed for hostile fluids and gases. The assembly is integrated with supporting electronics in a durable waterproof housing constructed of 316 stainless steel or titanium. The attached electrical cable is custom manufactured and includes para-aramid synthetic fiber members to prevent errors due to cable elongation, and a unique water block feature that self-seals in the event of accidental cuts to the cable. Each transducer is shipped with our SuperDry Vent Filter that prevents moisture from entering the vent tube for at least one year without maintenance, even in the most humid environments.

Specifications

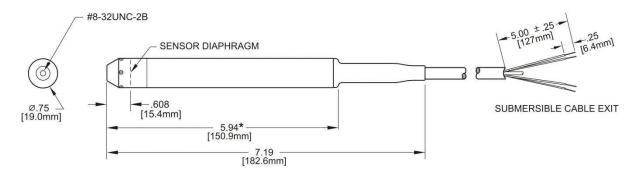
| PARAMETER | | COMMENT |
|--|--|-------------------------|
| LEVEL RANGES | | |
| Full scale level ranges (Intermediate level ranges are available) | 12 thru 700 ft. H ₂ O (4 thru 210 m H ₂ O) | Vented gage reference |
| | N/A | Sealed gage reference |
| | N/A | Absolute gage reference |
| Proof pressure | 1.5 x FS | |
| Burst pressure | 2.0 x FS | |
| STATIC PERFORMANCE | | |
| Static accuracy (Combined effects of non-linearity, hysteresis and repeatability, best fit straight line method) | ±0.05% FSO | BFSL method |
| Resolution | +0.0001% FS | |

Tel: 020-34387714

| Wetted materials | 316 SS or Titanium: FKM: | |
|---|---|--|
| wetted materials | Polyurethane or ETFE | |
| Compensated temp range | 0 to 50ºC | |
| Thermal error (Maximum allowable deviation from the Best Fit Straight Line due to a change in temperature) | ±0.05% FSO/ºC | |
| Operating temp range | -20 to 60 °C | When attached to polyurethane cable |
| Protection rating | IP 68, NEMA 6P | |
| ELECTRICAL | | |
| Excitation | 9-28 V – VDC output 9-28 V – mA output 15-28 V – VDC output 10-28 V – VDC output | 0-5 V, 0-2.5 V, 0-4 V 4-20 0-10 V 1.5-7.5 V |
| Input current | 20 mA max., 3.5 mA max. | For mA output, For VDC output |
| Output | 4-20 mA, 0-5 VDC, 0-2.5 VDC, 0-4 VDC, 0-10 VDC, 1.5-7.5 VDC | |
| Zero offset | ±0.25 mA for mA output < 0.25 VDC for VDC output | |
| Output impedance | See loop diagram for mA output 20 ohm for VDC output | |
| Insulation resistance | 100 mega ohm at 50 VDC | |
| Circuit protection | Polarity, surge/shorted output | |
| CERTIFICATIONS | | |
| | CE compliant | EN 61326-1:2013 and 61326-2-3:2013 |
| | UL, CUL and FM | Class I, II, III, Div. 1, Groups A,B,C,D,E,F&G |
| | WEEE/RoHS | Waste from Electrical and Electronic Equipment (WEEE) and Restrictions on the use of Hazardous Substances (RoHS) |
| PHYSICAL | | |
| Approximate weight | 0.47 lbs. (224 g) transducer 0.05 lbs./ft. (79 g/m) cable | |
| Cable jacket material | Polyurethane (Standard), ETFE (Optional) | |
| Cable pull strength | 200 lbs. (90 kg) | Polyurethane |
| Cable number of conductors | 4 | |
| Cable conductor size | 22 AWG | |
| Cable seal | Molded polyurethane FKM gland | For polyurethane cable For ETFE cable |
| LIGHTNING PROTECTION (Power | supply needs to be limited to 150mA to avoid loc | k up of the gas tube after a suppression event) |
| Life expectancy | >1,000 operations | |
| Peak clamping voltage | 36 volts | |
| Response time | <10 nsecs | |
| Shunts | 20,000 amperes | |

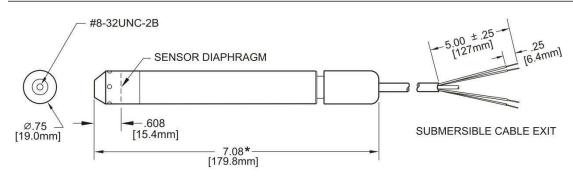
Tel: 020-34387714

Dimensions



*ADD 5.00" FOR LIGHTNING PROTECTION OPTION

Molded Cable Seal Configuration for Polyurethane Cable

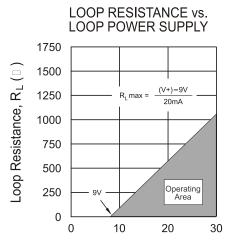


*ADD 5.00" FOR LIGHTNING PROTECTION OPTION

Gland Cable Seal Configuration for ETFE Cable

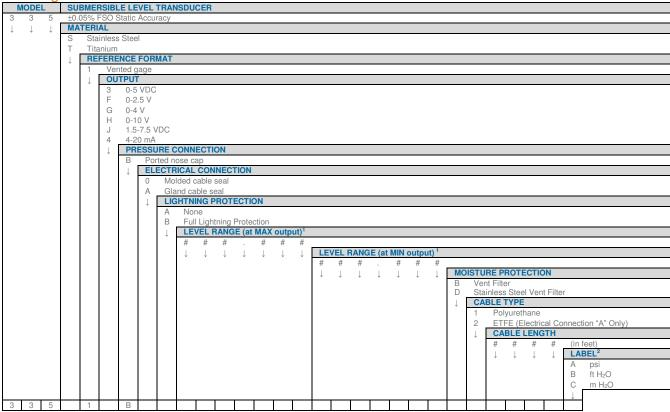
Electrical Termination

| ELECTRICAL TERMINATION | | | | |
|---|-----------------------|--|--|--|
| 22AWG CONDUCTORS IN A SHIELDED CABLE WITH VENT TUBE | | | | |
| 4-20 mA | RED BLACK | + EXCITATION - EXCITATION | | |
| 0-5 VDC | RED BLACK WHITE | + EXCITATION - EXCITATION + SIGNAL | | |
| ALL | DRAIN WIRE | SHIELD | | |



Loop Power Supply Voltage, $V_{PS}(V)$

Ordering Information



Notes:

The part number requires two level range limits, corresponding to the maximum and minimum analog outputs of the transducer, to be specified in **pounds per square inch** (psi) to three decimal places. The lower level range is typically 000.000 unless otherwise required. For reverse output requirements, enter the lower level range for the maximum output signal and the upper range for the minimum output. Use the following conversion factors: Ft. H₂O / 2.3073 = psi // m H₂O / 0.703265 = psi Examples: 10 ft. H₂O / 2.3073 = 4.334 psi (Enter 004.334 in the part number), 10 m H₂O / 0.703265 = 14.219 psi (Enter 014.219 in the part number) For sealed gage reference add local atmosphere when converting to psi. Contact PSI for assistance. Example:10 ft. H₂O / 2.3073 +14.7 = 19.034 psi (Enter 019.034 in the part number)

Tel: 020-34387714

2 Units of measure on standard MEAS label. Contact Measurement Specialties if private labeling is required.