

Features

- Custom polyurethane or ETFE cable lengths
- ◆ Welded 316SS or titanium body
- ◆ Custom level ranges up to 700 ft. (210 m) H₂O
- ◆ Multiple analog output
- ◆ Multiple nose piece styles
- ◆ Optional lifetime lightning protection
- ◆ Long life vent filter or aneroid bellows
- Available molded cable seal

Applications

- ◆ Lift stations
- ◆ Pump control
- ◆ Level control
- Surface water monitoring
- ◆ Landfill leachate
- Well monitoring
- ◆ Groundwater monitoring

KPSI 700

- Submersible level transducer
- ◆ ±1.00% FS static accuracy
- Custom built in two days
- Two year warranty

The KPSI 700 is a submersible hydrostatic level transducer specifically designed to meet the rigorous environments encountered in liquid level measurement and control. It can be configured to perform to specifications under most adverse, reactive conditions.

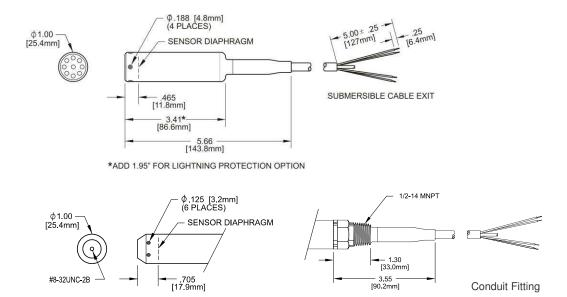
Every KPSI Transducer utilizes a highly accurate pressure sensor assembly specifically designed for hostile fluids and gases. The assembly is integrated with supporting electronics in a durable waterproof housing constructed of 316 stainless steel or titanium. The attached electrical cable is custom manufactured and includes para-aramid synthetic fiber members to prevent errors due to cable elongation, and a unique water block feature that self-seals in the event of accidental cuts to the cable. Each vented reference transducer is shipped with a SuperDry Vent Filter that prevents moisture from entering the vent tube for at least one year without maintenance, even in the most humid environments.

Specifications

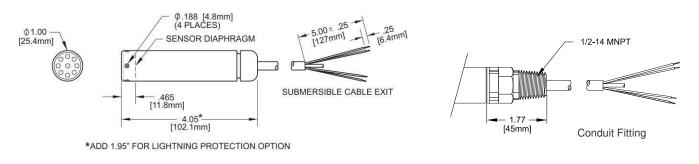
PARAMETER		COMMENT
LEVEL RANGES		
Full Scale Level Ranges (Intermediate level ranges are available)	2.3 thru 700 ft. H_2O (0.70 thru 210 m H_2O)	Vented Gage Reference
	10 thru 700 ft. H ₂ O (3 thru 210 m H ₂ O)	Sealed Gage Reference
	35 thru 700 ft. H ₂ O (10 thru 210 m H ₂ O)	Absolute Gage Reference
Proof Pressure	1.5 x FS	
Burst Pressure	2.0 x FS	

Static Accuracy		
(combined effects of non-linearity,	±1.00% FSO	BFSL method
hysteresis and repeatability, best fit		
straight line method) Resolution	+0.0001% FS	
	+0.0001% F5	
ENVIRONMENTAL		
Wetted Materials	316 SS or Titanium; POM; FKM; Polyurethane or ETFE	
Compensated Temp Range	0 to 50°C	
Thermal Error		
(maximum allowable deviation	±0.05% FSO/ºC	Worse case over compensated temperature range
from the Best Fit Straight Line	±0.1% FSO/ºC	for ranges < 12 ft. (4 m) H ₂ O
due to a change in temperature)		
Operating Temp Range	-20 to 60 ^o C	When attached to polyurethane cable
Protection Rating	IP 68, NEMA 6P	
ELECTRICAL		
Excitation	9-28V – VDC output	0-5 V, 0-2.5 V, 0-4 V
	9-28V – mA output	4-20
	15-28V – VDC output	0-10 V
	10-28V – VDC output	1.5-7.5 V
Input Current	20 mA max., 3.5 mA max.	For mA output, for VDC output
Output	4-20 mA, 0-5 VDC, 0-2.5 VDC,	For ranges < 5 ft. (1.5m) H_2O ,
	0-4 VDC, 0-10 VDC, 1.5-7.5 VDC	only 4-20mA output is available
Zero Offset	±0.25 mA for mA output < 0.25 VDC for VDC output	
Output Impedance	See loop diagram for mA output	
	20 ohm for VDC output	
Insulation Resistance	100 mega ohm at 50 VDC	
Circuit Protection	Polarity, surge/shorted output	
CERTIFICATIONS		
	CE compliant	EN 61326-1:2013 and 61326-2-3:2013
	UL, CUL and FM	Class I, II, III, Div. 1, Groups A,B,C,D,E,F&G
	WEEE/RoHS	Waste from Electrical and Electronic Equipment (WEEE) and Restrictions on the use of Hazardous Substances (RoHS)
PHYSICAL		
Approximate Weight	0.44 lbs. (198 g) transducer	
1-1- 2	0.05 lbs./ft. (79 g/m) cable	
Cable Jacket Material	Polyurethane (Standard), ETFE (Optional)	
Cable Pull Strength	200 lbs (90 kg)	Polyurethane
Cable Number of Conductors	4 max.	- janasnan
Cable Conductor Size	22 AWG	
Cable Seal	Molded Polyurethane	For polyurethane cable
	FKM Gland	For ETFE cable
TEMPERATURE OUTPUT OPTION	ON (Not Intrinsically safety approved)	
Temperature Range	-20 to 60ºC	Available for 4-20 mA output versions only
Output Signal	4-20 mA	,
Temperature Measurement		والمساورة والمسا
Accuracy	±4ºC	±1°C with single point calibration
	er supply needs to be limited to 150mA to avoid lock up	of the gas tube after a suppression event)
Life Expectancy	>1,000 Operations	
Peak Clamping Voltage	36 Volts	
Response Time	<10 nsecs	

Dimensions



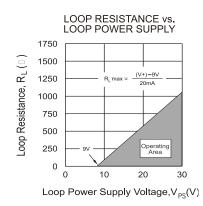
Molded Cable Seal Configuration for Polyurethane Cable



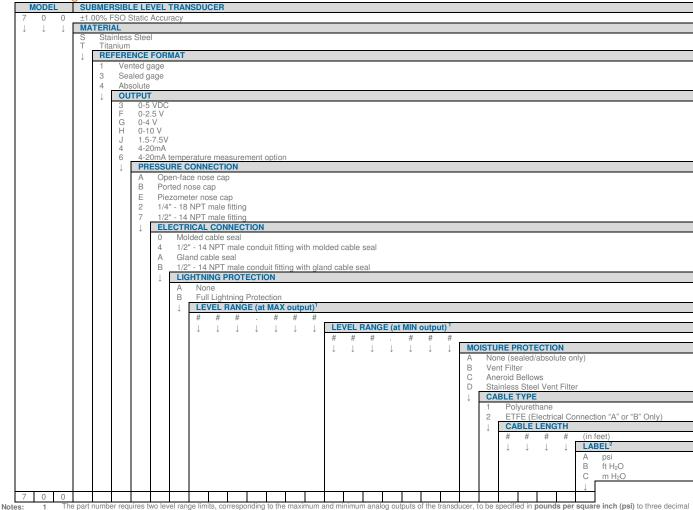
Gland Cable Seal Configuration for ETFE Cable

Electrical Termination / Loop Resistance

ELECTRICAL TERMINATION				
22AWG CONDUCTORS IN A SHIELDED CABLE WITH VENT TUBE				
4-20 mA	RED BLACK	+ EXCITATION - EXCITATION		
0-5 VDC	RED BLACK WHITE	+ EXCITATION - EXCITATION + SIGNAL		
ALL	DRAIN WIRE	SHIELD		



Ordering Information



The part number requires two level range limits, corresponding to the maximum and minimum analog outputs of the transducer, to be specified in **pounds per square inch (psi)** to three decimal places. The lower level range is typically 000.000 unless otherwise required. For reverse output requirements, enter the lower level range for the maximum output signal and the upper range for the minimum output. Use the following conversion factors: Ft. H₂O / 2.3073 = **psi** // m H₂O / 0.703265 = **psi**Examples: 10 ft. H₂O / 2.3073 = 4.334 psi (Enter 004.334 in the part number), 10 m H₂O / 0.703265 = 14.219 psi (Enter 014.219 in the part number)

For sealed gage reference add local atmosphere when converting to psi. Contact PSI for assistance.

Example:10 ft. H₂O / 2.3073 +14.7 = 19.034 psi (Enter 019.034 in the part number)

Units of measure on standard MEAS label. Contact Measurement Specialties if private labeling is required.