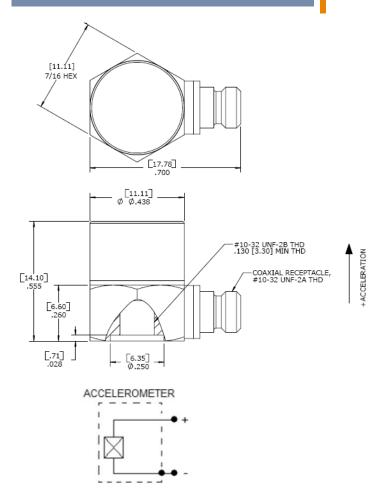




DIMENSIONS



MODEL 7504A ACCELEROMETER

SPECIFICATIONS

- +260°C Charge Output Accelerometer
- 5.6pC/g output, 10kHz Bandwidth
- Hermetically Sealed
- Stud Mount, Side Connector

The Model 7504A is a stud mounted piezoelectric charge mode accelerometer with an operating temperature range to +260°C. The accelerometer is designed for high frequency vibration and shock measurements and offers a wide bandwidth to >10kHz and a nominal charge output of 5.6pC/g. The model 7504A features a hermetically sealed stainless steel housing and a #10-32 stud mount configuration.

FEATURES

- -73°C to +260°C Operating Range
- Wide bandwidth up to >10kHz
- Stainless Steel Housing
- Annular Shear Mode
- Case Grounded
- 10-32 Side Connector

APPLICATIONS

- Vibration & Shock Monitoring
- High Temp Applications
- Laboratory Testing
- High Frequency Applications
- Gearbox Vibration Monitoring

PERFORMANCE SPECIFICATIONS

All values are typical at +24°C, 80Hz unless otherwise stated. Measurement Specialties reserves the right to update and change these specifications without notice.

Parameters

 DYNAMIC
 Notes

 Sensitivity (pC/g)
 5.6
 Typical

 Sensitivity (pC/g)
 4.0
 Minimum

 Frequency Response (Hz) 2
 1-10000
 ±10%

 Frequency Response (Hz) 2
 0.3-15000
 ±2dB

Natural Frequency (Hz) 47000
Non-Linearity (%FSO) ±1/1000g
Transverse Sensitivity (%) <5
Dynamic Range (g) 1 ±4000
Shock Limit (g) 10000

ELECTRICAL

Capacitance (pF) 560 Nominal Insulation Resistance (M Ω) >100 @100Vdc

Grounding Case Grounded

ENVIRONMENTAL

Temperature Response (%)

See Typical Temperature Response Curve

Operating Temperature (°C) -73 to +260 Storage Temperature (°C) -73 to +260

Humidity Hermetically Sealed

PHYSICAL

Sensing Element Ceramic (shear mode)
Case Material Stainless Steel

Weight (grams) 8.6

Mounting #10-32 to #10-32 Mounting Stud (included)

Mounting Torque 18 lb-in (2.0 N-m)

Calibration supplied: CS-FREQ-0100 NIST Traceable Amplitude Calibration from 20Hz to ±2dB Frequency Response Limit

Supplied accessories: AC-D02298 10-32 to 10-32 mounting stud

Optional accessories: 320-XXX Cable Assembly, 10-32 to 10-32 (XXX designates length in inches, 10ft standard)

130 In-Line Charge Converter

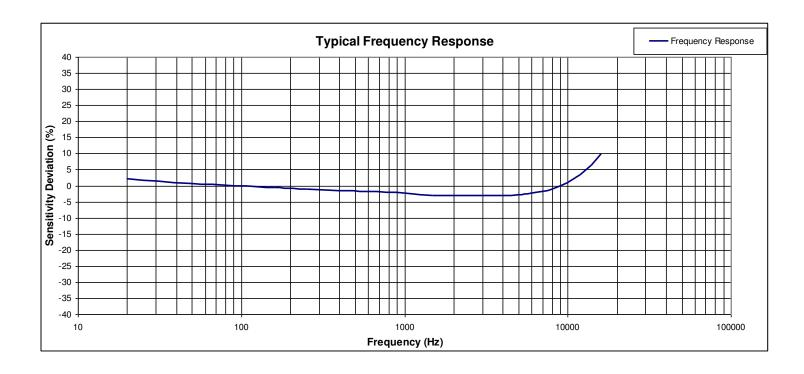
161A 4-Channel PE & IEPE Signal Conditioner

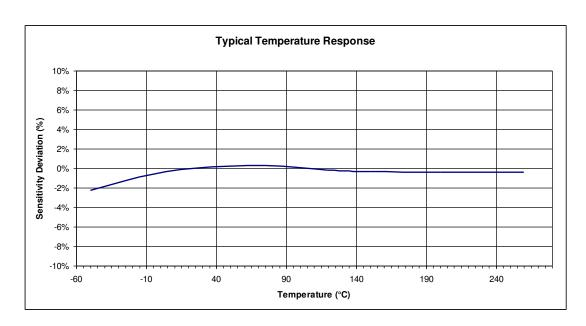
AC-D03105 Adhesive Mounting Adaptor AC-D03106 Magnetic Mounting Adaptor

The information in this sheet has been carefully reviewed and is believed to be accurate; however, no responsibility is assumed for inaccuracies. Furthermore, this information does not convey to the purchaser of such devices any license under the patent rights to the manufacturer. Measurement Specialties, Inc. reserves the right to make changes without further notice to any product herein. Measurement Specialties, Inc. makes no warranty, representation or guarantee regarding the suitability of its product for any particular purpose, nor does Measurement Specialties, Inc. assume any liability arising out of the application or use of any product or circuit and specifically disclaims any and all liability, including without limitation consequential or incidental damages. Typical parameters can and do vary in different applications. All operating parameters must be validated for each customer application by customer's technical experts. Measurement Specialties, Inc. does not convey any license under its patent rights nor the rights of others.

Operating range over which the accelerometer meets the linearity specifications

² Low-end response of the accelerometer is a function of its associated electronics.





MODEL 7504A ACCELEROMETER

ORDERING INFORMATION

PART NUMBERING Model Number

7504A